

Model 975XLSE

Reduced Pressure Principle Assembly with 90° Elbows

Application

Designed for installation on water lines to protect against both backsiphonage and backpressure of contaminated water into the potable water supply. Elbows allow for a very small installation footprint for confined spaces or landscaping. Assembly shall provide protection where a potential health hazard exists.

Standards Compliance

- ASSE® Listed 1013
- IAPMO® Listed
- · CSA® Certified
- · AWWA compliant C511
- NYC MEA 110-01-M
- Approved by the Foundation for Cross Connection Control and Hydraulic Research at the University of Southern California

Materials

Main valve body
Access covers
Cast Bronze ASTM B 584
Cast Bronze ASTM B 584
Elbows
Cast Bronze ASTM B 584
Fasteners
Stainless Steel, 300 Series
Elastomers
Silicone (FDA approved)
Buna Nitrile (FDA approved)

Polymers Noryl™, NSF Listed
Springs Stainless steel, 300 series
Ball valve handles Nickle plated carbon steel



Size 3/4"-1" (975XLSE) Size 1-1/4"-2" (975XLSEU)

Options

(Suffixes can be combined)

- with full port QT ball valves (3/4" 1" standard)
 U with full port QT union ball valves (1 1/4" 2" standard)
- SH with stainless steel ball valve handles

Accessories

- Air gap (Model AG)
- Repair kits (rubber only)
- Thermal expansion tank (Mdl. XT)
- ☐ Soft seated check valve (Model 40XL2)
- ☐ Shock arrester (Model 1250XL)
- ☐ QT-SET Quick Test Fitting Set

Features

Sizes: 3/4", 1", 1-1/4", 1-1/2", 2"

Maximum working water pressure

Maximum working water temperature

Hydrostatic test pressure

End connections Threaded

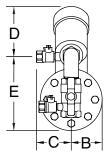
175 PSI

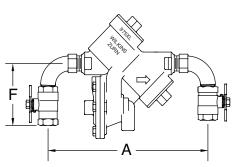
180°F

350 PSI

ANSI B1.20.1

Relief Valve discharge port: 3/4" - 1" - 0.63 sq. in. 1 1/4" - 2" - 1.19 sq. in.





Dimensions & Weights (do not include pkg.)

		DIMENSIONS (approximate)															
MODEL SIZE		А		В		О		D		Е		F		F UNION BALL VALVES		WEIGHT	
in.	mm	in.	mm	in.	mm	in.	mm	in.	mm	in.	mm	in.	mm	in.	mm	lbs.	kg
3/4	20	11 5/8	295	2 1/8	54	3	76	3 1/2	89	5	127	5 13/16	148	6 7/8	175	14	6.4
1	25	11 5/8	295	2 1/8	54	3	76	3 1/2	89	5	127	6 5/16	160	7 1/4	184	15	6.8
1 1/4	32	13 5/16	338	2 3/4	70	3 1/2	89	5	127	6 3/4	171	N/A	N/A	6 5/16	160	29	13.2
1 1/2	40	13 1/2	343	2 3/4	70	3 1/2	89	5	127	6 3/4	171	N/A	N/A	7 1/2	191	29	13.2
2	50	14 5/16	364	2 3/4	70	3 1/2	89	5	127	6 3/4	171	N/A	N/A	8 5/8	219	36	16.3

Zurn Industries, LLC | Wilkins

1747 Commerce Way, Paso Robles, CA U.S.A. 93446 Ph. 855-663-9876, Fax 805-238-5766

In Canada | Zurn Industries Limited

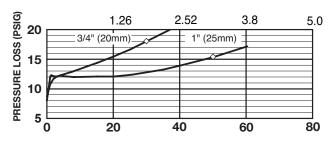
7900 Goreway Drive, Unit 10, Brampton, Ontario L6T 5W6, 877-892-5216

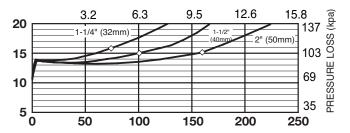
www.zurn.com

Rev. D Date: 12/19 Document No. BF-975XLSE Product No. Model 975XLSE

MODEL 975XLSE 3/4", 1", 1-1/4", 1-1/2" & 2" (STANDARD & METRIC)

FLOW RATES (I/s)



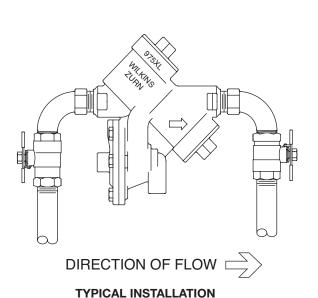


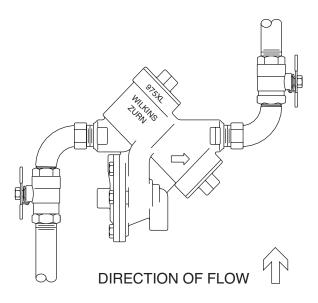
FLOW RATES (GPM)

Typical Installation

Local codes shall govern installation requirements. To be installed in accordance with the manufacturers' instructions and the latest edition of the Uniform Plumbing Code. Unless otherwise specified, the assembly shall be mounted at a minimum of 12" (305mm) and a maximum of 30" (762mm) above adequate drains with sufficient side clearance for testing and maintenance. The installation shall be made so that no part of the unit can be submerged.

Capacity thru Schedule 40 Pipe								
Pipe size	5 ft/sec	7.5 ft/sec	10 ft/sec	15 ft/sec				
1/8"	1	1	2	3				
1/4"	2	2	3	5				
3/8"	3	4	6	9				
1/2	5	7	9	14				
3/4"	8	12	17	25				
1"	13	20	27	40				
1 1/4"	23	35	47	70				
1 1/2"	32	48	63	95				
2"	52	78	105	167				





TYPICAL INSTALLATION

Specifications

The Reduced Pressure Principle Backflow Preventer shall be rated to 180°F and fully assembled with 90° street elbows and full port ball valves. The main body, access covers and elbows shall be bronze (ASTM B 584), the seat ring and all internal polymers shall be NSF® Listed Noryl™. The seat disc elastomers shall be silicone. The first and second check valves shall be accessible for maintenance without removing the relief valve or the entire device from the line. If installed indoors, the installation shall be supplied with an air gap adapter. The Reduced Pressure Principle Backflow Preventer shall be a ZURN WILKINS Model 975XLSE.