

VITREOUS CHINA
TOILET
21-302

12" Rough-in

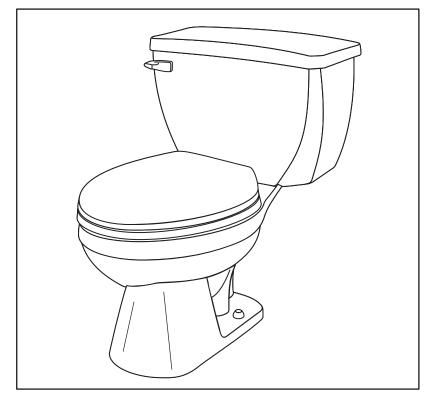
# ULTRA FLUSH® Pressure-Assist Toilet Round Front

# **Features:**

- Low Consumption 1.6 gpf (6.0 Lpf)
- Round Front Bowl
- Pressurized Flushing Action
- Close Coupled Flushometer Tank
- Optional Right-handed Trip Lever Available (Tank #28-380-97)
- Optional Locking Lid Available (Tank #28-380-LL)
- Siphon Jet
- Front Tank Lever
- 2 Bolt Caps

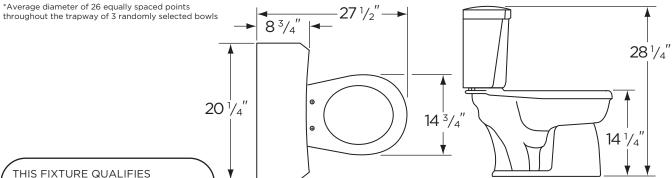
# **Dimensions:**

Height 28 1/4"
Width20 1/4"
Depth27 1/2"
Rough-in12"
Water Surface from Rim4 5/8"
Trapway (ave)*3 1/8"
Trapway (min)2"
Water Surface12" x 10"
Water Seal2 1/2"
Shipping Weight88 lbs



**Specifications:** *Bowl*—#21-342 Round Front Seat not included

Tank-#28-380



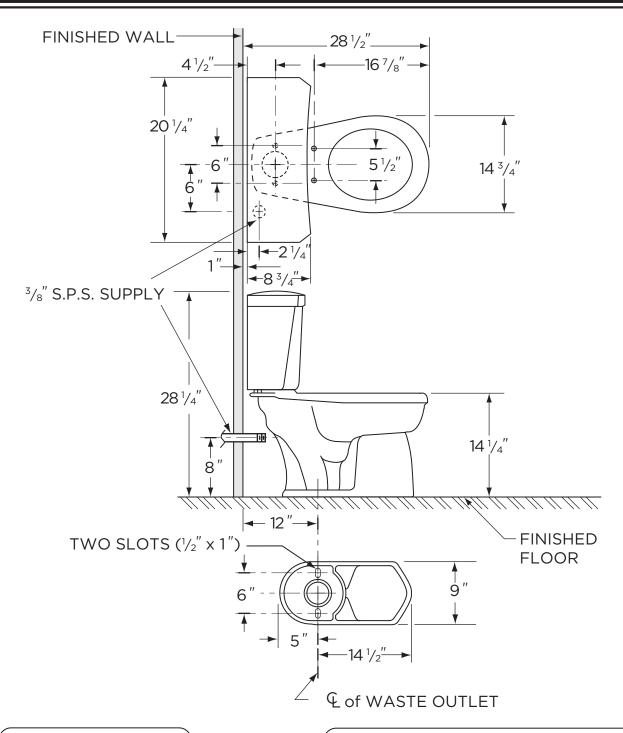
ACCORDING TO ASME TEST
PROCEDURES AS A LOW
CONSUMPTION WATER CLOSET
WITH AN AVERAGE CONSUMPTION
OF 1.6 GAL. OR LESS.

SP. UP.

www.gerberonline.com

Job Name	
Date	
Model Specified	
Quantity	
Customer	
Contractor	
Architect/engineer	





## NOTES:

All dimensions are in inches.

Illustrations may not be drawn to scale.

## IMPORTANT:

Dimensions of fixtures are nominal and may vary within the range of tolerances established by ASME Standard A 112.19.2.

THIS FIXTURE QUALIFIES ACCORDING TO ASME TEST PROCEDURES AS A LOW CONSUMPTION WATER CLOSET WITH AN AVERAGE CONSUMPTION OF 1.6 gpf (6 Lpf) OR LESS.

VITREOUS CHINA TOILET