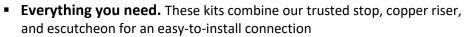
## For Residential and Commercial Applications

Job Name	Engineer / Architect	
Job Location	Wholesaler	
Submittal Date	Contractor	

# **R1912DLX Copper Toilet Supply Kit - Sweat Multi-Turn Angle Stop**

**Use:** For use in potable water distribution systems in accessible locations only. Not intended for recirculating water systems that produce continuous use temperatures above 115° F. For those applications, use our KT<sup>™</sup> series ball stop supply kits.

### **Design Features:**





Copper riser provides:

- One-piece construction
- Cut-to-length for a clean, professional installation

### Multi-turn stop provides:

- Machined one-piece brass body provides strength, durability, and long-lasting performance
- Oval knurled handle provides a secure grip and smooth on/off operation
- Easy-to-remove handle helps protect against accidental stop operation during rough-ins

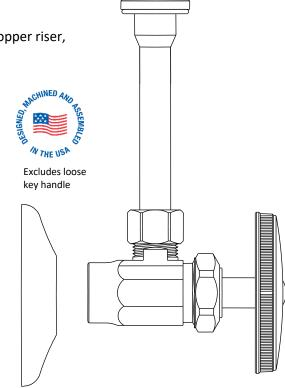
### **Operating Specifications:**

Temperature:	40°- 140° F		
Pressure:	125 PSI maximum		

Tubing Diameter: .38" OD

CONNECTOR MATERIAL SPECIFICATIONS			
Tube	Copper, plated		
Insert	TPE		

Escutcheon Stainless steel
----------------------------



STOP MATERIAL SPECIFICATIONS			
Body	Brass, plated		
Stem	Brass, plated		
Packing Nut	Brass, plated		
Handle	Zinc, die cast		
Handle Screw	Steel, zinc plated		
Compression Nut	Brass, plated		
Compression Sleeve	Brass		
Bib & Packing Washers	Rubber		
Loose Key	Zinc, die cast		
Loose Key Stem	Brass, plated		
Lock Shield	Brass, plated		

This specification and all information contained herein is the confidential and exclusive property of Brasscraft Manufacturing Company and shall not be disclosed to others without the written consent of Brasscraft Mfg. Co. This specification must be returned to BrassCraft Mfg. Co. if requested.



©2019 Brasscraft Manufacturing Company

# **Product Submittal Form**

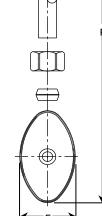
# R1912DLX Copper Toilet Supply Kit - Sweat Multi-Turn Angle Stop

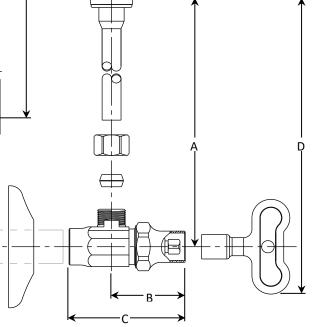
### Part Listing:

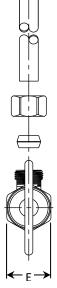
R1912DLX C	1/2" nom sweat x 3/8" OD compression multi-turn stop with 3/8" OD tube
	x 11-1/2" length riser, shallow escutcheon, chrome
SR1912DLX C	1/2" nom sweat x 3/8" OD compression multi-turn stop with 3/8" OD tube

x 11-1/2" length riser, shallow escutcheon, chrome, loose key

PART DIMENSIONS (Inches)						
Model	DIM. A	DIM. B	DIM. C	DIM. D	DIM. E	DIM. F
R1912DLX	11.92	1.63	2.50	12.93	1.14	1.14
SR1912DLX	11.92	1.46	2.29	12.89	.875	.875







### Listings & Certifications:

 IAPMO listed to ASME A112.18.1/CSA B125.1 (includes NSF/ANSI372 and NSF61)

This specification and all information contained herein is the confidential and exclusive property of Brasscraft Manufacturing Company and shall not be disclosed to others without the written consent of Brasscraft Mfg. Co. This specification must be returned to BrassCraft Mfg. Co. if requested. Excludes loose key handle



400.247 R1912DLX Multi-Turn Toilet Supply Kit – Sweat MT Angle Stop REV 9.19

©2019 Brasscraft Manufacturing Company